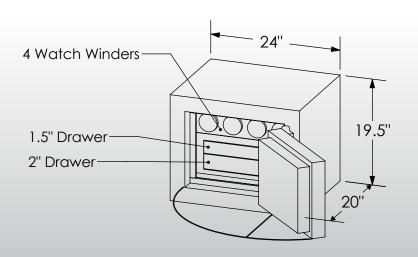
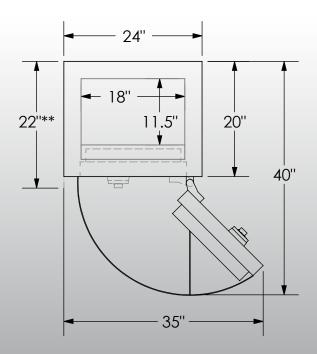
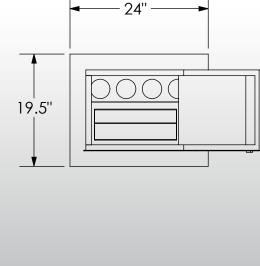
Man Safe COM 1418 Configuration #2

-Features & Specifications: -







- * Please add 1" to all exterior dimensions to allow for installation.
- ** Standard 120 volt outlet required for operation. Two cords exit at lower back of safe on hinge side to provide power to interior light and watch winders.

