## Man Safe 6018 COM Configuration #1

## -Features & Specifications:-

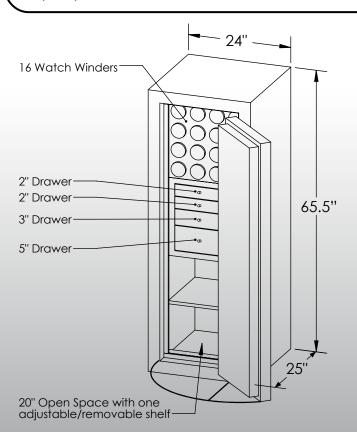
Capacity in Cubic Ft. ---- 10

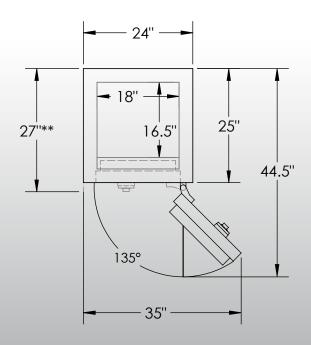
Weight ----- 1,830 LBS Watch Winders ----- Sixteen

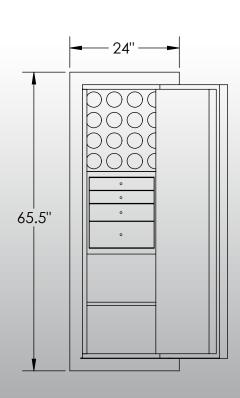
Drawer Configuration ----- Two 2" Drawers One 3" Drawer

----- One 5" Drawer

Open Space ----- 20 inches









<sup>\*</sup> Please add 1" to all exterior dimensions to allow for installation.

<sup>\*\*</sup> Standard 120 volt outlet required for operation. Two cords exit at lower back of safe on hinge side to provide power to interior light and watch winders.