Man Safe 4018 COM Configuration #3

-Features & Specifications:-

 Interior Dimensions
 40"H x 18"W x 16.5"D

 Exterior Dimensions
 45.5"H x 24"W x 27"D

 Interior Drawer Dimensions
 12 ¾"W x 13"D

 Capacity in Cubic Ft.
 7

 Weight
 1,220 LBS

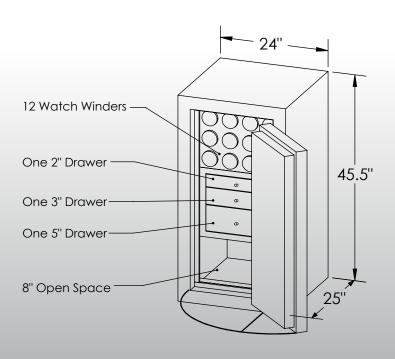
 Watch Winders
 Twelve

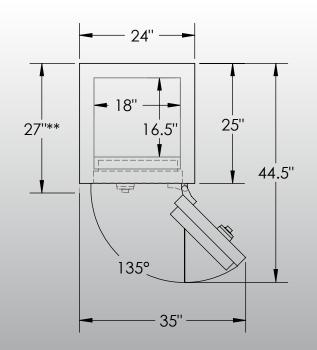
 Drawer Configuration
 One 2" Drawer

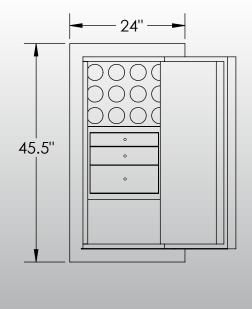
 One 3" Drawer

 One 5" Drawer

 Open Space
 8 inches









^{*} Please add 1" to all exterior dimensions to allow for installation.

^{**} Standard 120 volt outlet required for operation. Two cords exit at lower back of safe on hinge side to provide power to interior light and watch winders.