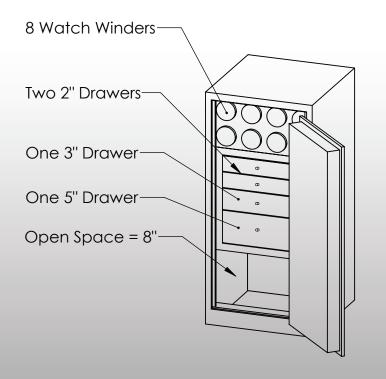
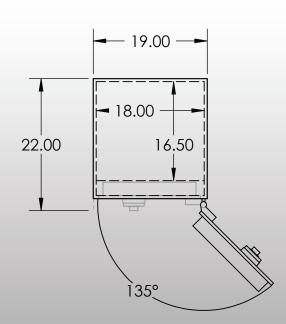
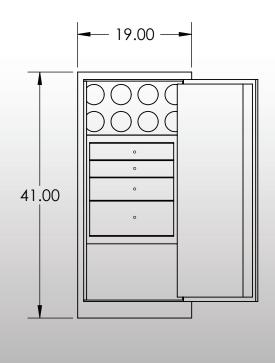
Man Safe 4018 Configuration #2









^{*} Please add 1" to all exterior dimensions to allow for installation.

^{**} Standard 120 volt outlet required for operation. Two cords exit at lower back of safe on hinge side to provide power to interior light and watch winders.